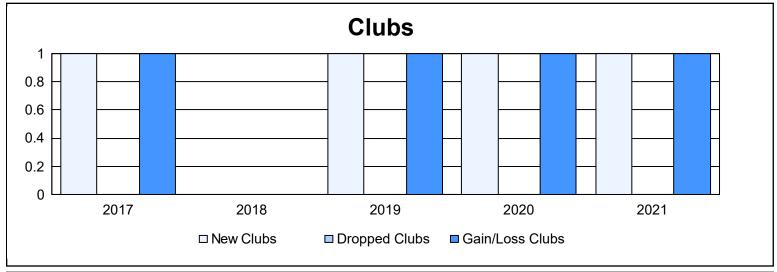
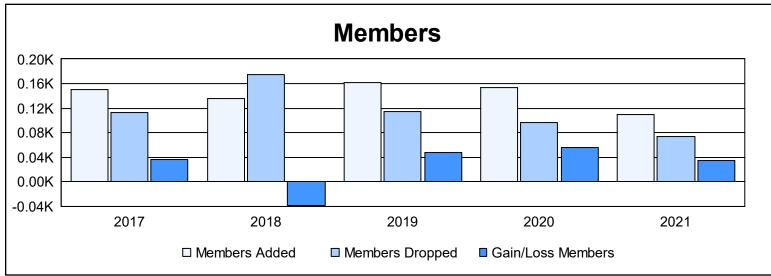
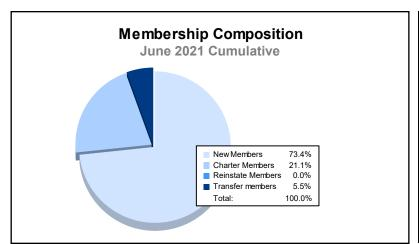
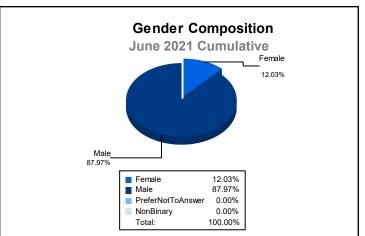
District 114 M As of June 2021 Cumulative

Year	New Clubs	Dropped Clubs	Gain/ Loss Clubs	New Members	Charter Members	Reinstate Members	Transfer Members	Total Member Added	Total Members Dropped	Gain/ Loss Members
2016-2017	1	0	1	122	22	0	6	150	113	37
2017-2018	0	0	0	125	1	6	3	135	174	-39
2018-2019	1	0	1	137	20	0	5	162	114	48
2019-2020	1	0	1	122	25	0	6	153	97	56
2020-2021	1	0	1	80	23	0	6	109	74	35
Average	1	0	1	117	18	1	5	142	114	27









MBR0065 Page 2 of 2 5/10/2022 2:53:25AM